









# **Table of contents**

# Wear parts for DynaGrate®



Grate bars Page 4-5



Fixed grate bars Page 5



Water-cooled elements Page 5



End blocks, lower Page 6



Cover plates Page 6



T-plates Page 6-7



Connection plates
Page 7



Cover plates for center piece Page 7



Sving plates Page 7-8



Tension rods Page 8



Pins Page 8-9



Stretch bolts Page 9



Carb bearings Page 9



Disc springs Page 9



Inlet pipes Page 10



Coupling blocks Page 10



Insulation plates Page 11

# **Table of contents**



T-plates, under



Frame for cover plates Page 13



End pieces Page 12



Radiation shields Page 14-16

# Strategic parts for DynaGrate®



Middle pieces Page12-13



Support frames
Page 16



Shaft cover plates Page 13



Frame rails Page16

# **Table of contents**

# Strategic parts for DynaGrate®



Bracket elements Page 16-18



Swing fixtures Page 18



Sealing bushings Side 18



Bearing housings Page 18-19



Bearing supports Page 19



Drive and synchronous arms
Page 19



Guiding plates Page 20



Synchronous joints Page 20



Cylinder brackets Page 20



Guide pins Page 20-21



Bolts L=678mm Page 21



Strips for mantles Page 21



Barrel bolts Page 21



Barrel bolt suspensions Page 22



Barrel bolt, under Page 22



Lock plates for barrel bolts Page 22



Lock plates Page 22



Round steel bars Page 23



Brackets for barrel bolts Page 23



Disc covers Page 23



Small sealing bushings Page 23



Clamp fittings Page 23



Spacers Page 24



T-plates for middle section Page 24-25



Covers for middle section Page 26-27



Bearing covers and flanges Page 27



Sealing flanges Page 27



Guide bearing housings Page 27



#### Wear parts for DynaGrate:

- Typically stocked items
- Typically short delivery time
- Order in due time if it is a large number

#### Grate bar, mark 5

#### **Grate type**

- Air-cooled DynaGrate
- Water-cooled DynaGrate

#### Installation place

• On the shafts.

**B&W's original no.** 90,10,000010014

**B&W's SAP no.** 5000004463

Weight each 17.2 kg

Model no. 601.074



### Grate bar with cooling fins

#### **Grate type**

- Air-cooled DynaGrate
- Water-cooled DynaGrate

#### Installation place

• On the shafts.

**B&W's original no.** 90,10,000010016

**B&W's SAP no.** 5000004458

Weight each 17.2 kg

Model no. 602.713



### Last grate bar, mark 5

#### **Grate type**

- Air-cooled DynaGrate
- Water-cooled DynaGrate

#### Installation place

• On the shafts.

**B&W's original no.** 90,10,000010214

**B&W's SAP no.** 5000004476

Weight each 19.6 kg

**Model no.** 601.022



#### First half grate bar, mark 5

#### **Grate type**

• Water-cooled DynaGrate

#### Installation place

• On the shafts.

**B&W's original no.** 90,10,000011114

**B&W's SAP no.** 5000004456

Weight each 12.8 kg

Model no. 601.075



### First half grate bar with cooling fins

B&W's orignal do. **Grate type** 

• Air-cooled DynaGrate B&W's SAP no. 5000004452

90,10,000011116

• Water-cooled DynaGrate Weight each 12.8 kg

Model no. 602.714 Installation place



### Last half grate bar, mark 5

• On the shafts.

• On the shafts.

Grate type B&W's original no. 90,10,000011214

• Air-cooled DynaGrate B&W's SAP no. 5000004472

 Water-cooled DynaGrate Wight each 11.6 kg

Model no. 601.076 Installation place



#### Fixed grate bar W=200 mm, mark 5

**Grate type** B&W's original no. 90,10,000012014

• Air-cooled DynaGrate B&W's SAP no. 5000004449

 Water-cooled DynaGrate Weight each 22.0 kg

Installation place

Model no. 601.151



#### Grate element, water-cooled

• On the grate bed, in upper bracket element.

**Grate type** B&W's original no. 90,10,000010017

• Water-cooled DynaGrate B&W's SAP no. 5200018581

Weight each 57.4 kg Installation place

Model no. 690.055 • On the shafts.



### First half grate bar, water-cooled

**Grate type** B&W's original no. 90,10,000011117

• Water-cooled DynaGrate B&W's SAP no. 5200018582

Weight each 41.0 kg Installation place

Model no. 690.062 • On the shafts.



#### End block, lower, mark 5

**Grate type** 

• Air-cooled DynaGrate

• Water-cooled DynaGrate

Installation place

• In the end section, in the frame for the cover plate.

**B&W's original no.** 90,10,000015220

**B&W's SAP no.** 5000000822

Weight each 4.5 kg

**Model no.** 601.095



#### Cover plate

**Grate type** 

• Air-cooled DynaGrate

• Water-cooled DynaGrate

Installation place

• In the end section, in the frame for the cover plate.

**B&W's original no.** 90,10,00001600

**B&W's SAP no.** 3 5000001744

Weight each 8.9 kg

Model no. 1-529-1B



### Cover plate for centre bracket

**Grate type** 

Air-cooled DynaGrate

• Water-cooled DynaGrate

Installation place

• In the end section, in the frame for the cover plate.

**B&W's original no.** 90,10,000016004

**B&W's SAP no.** 5200009908

Weight each 8.9 kg

**Model no.** 0039819



### T-plate, upper left/lower right, mark 5

**Grate type** 

Air-cooled DynaGrate

Water-cooled DynaGrate

Installation place

• Interior side of the grate, around the shafts.

**B&W's original no.** 90,10,000016112

**B&W's SAP no.** 5000006512

Weight each 13.8 kg

**Model no.** 601.139



# T-plate, upper right/lower left, mark 5

**Grate type** 

Air-cooled DynaGrate

• Water-cooled DynaGrate

....

Installation plate

• Interior side of the grate, around the shafts.

**B&W's original no.** 90,10,000016122

**B&W's SAP no.** 5000006509

Weight each 13.8 kg

Model no. 601.138



### T-plate

**Grate type** 

• Air-cooled DynaGrate

• Water-cooled DynaGrate

Installation place

• Interior side of the grate, around the shafts.

**B&W's original no.** 90,10,000016231

**B&W's SAP no.** 5000006498

Weight each 17.2 kg

Model no. 601.127



#### **Connection plate**

**Grate type** 

Air-cooled DynaGrate

• Water-cooled DynaGrate

Installation place

• Start section before the first half grate bars. Mounted on swing bracket.

**B&W's original no.** 90,10,000016730

**B&W's SAP no.** 5000006635

Weight each 9.6 kg

**Model no.** 601.094



# Cover plate for middle piece with hole

**Grate type** 

• Air-cooled DynaGrate

• Water-cooled DynaGrate

Installation place

 Above the T-plates on grate 1, in both sides internally. **B&W's original no.** 90,10,000016860

**B&W's SAP no.** 5000001753

Weight each 5.4 kg

**Model no.** 601.117



#### Cover plate for upper middle piece

**Grate type** 

Air-cooled DynaGrate

• Water-cooled DynaGrate

Installation place

On the shafts.

**B&W's original no.** 90,10,000016861

**B&W's SAP no.** 5000001772

Weight each 1.9 kg

Model no. 601.118



#### Swing plate

Grate type

Air-cooled DynaGrate

• Water-cooled DynaGrate

Installation place

• Interior grate sides, by the shafts.

**B&W's original no.** 90,10,000019200

**B&W's SAP no.** 5000006307

Weight each 15.3 kg

**Model no.** 601.096



### Swing plate for Ø110 mm shaft

**Grate type** 

B&W's original no. 90,10,000019202

Air-cooled DynaGrate

B&W's SAP no. 5000006306

Water-cooled DynaGrate

Weight each 15.3 kg

Installation place

Model no. 602.734

• Interior grate sides by the shafts.



#### Swing plate for middle section

**Grate type** 

**B&W's original no.** 90,10,000019208

Air-cooled DynaGrate

5000006305

Water-cooled DynaGrate

Weight each 4.6 kg

B&W's SAP no.

Model no. 601.432

• Interior grate sides by the shafts.



#### Tension rod, 4a

Installation place

**Grate type** 

**B&W's original no.** 90,40,000045014

• Air-cooled DynaGrate

B&W's SAP no. 5000007305

• Water-cooled DynaGrate

Weight each 13.7 kg

Installation place

Model no.

• Exterior side of the grate. Cylinder brackets are fitted on it. 601.226

#### Tension rod, 6a

**Grate type** 

B&W's original no. 90,40,000045024

• Air-cooled DynaGrate

B&W's SAP no. 5000007307

• Water-cooled DynaGrate

Weight each 26.5 kg

Installation place

• Exterior side of the grate. Cylinder brackets are fitted on it. Model no. 601.226

# Pin for drive arm with carb bearing L=60 mm, Ø40 mm

**Grate type** 

B&W's original no. 90,70,000074104

Air-cooled DynaGrate

B&W's SAP no. 5000006610

• Water-cooled DynaGrate

Weight each 0.6 kg

Installation place

Model no. 601.849

• Together with drive arm and tensiod rod.





### Pin for synchronous joint with carb bearing L=79 mm, Ø40 mm

**Grate type** 

Air-cooled DynaGrate

• Water-cooled DynaGrate

Installation place

• Together with synchronous arm and synchronous joint.

**B&W's original no.** 90,70,000074214

**B&W's SAP no.** 5000006611

Weight each 0.7 kg

Model no. 601.848

#### Pin for cylinder L=109 mm, Ø45 mm

**Grate type** 

Air-cooled DynaGrate

• Water-cooled DynaGrate

Installation place

 Together with the grate cylinder and cylinder bracket. **B&W's original no.** 90,70,000074222

**B&W's SAP no.** 5000006608

Weight each 1.4 kg

Model no. 601.808



#### Stretch bolt M16x110 mm

**Grate type** 

Air-cooled DynaGrate

• Water-cooled DynaGrate

Installation place

**B&W's original no.** 90,80,000080723

**B&W's SAP no.** 5000002731

Weight each 0.2 kg

Model 601.828

• Used to bolt the grate bars to the shafts.



#### Carb bearing 40/62x22 mm

**Grate type** 

Air-cooled DynaGrate

• Water-cooled DynaGrate

**B&W's original no.** 90,80,000086120

**B&W's SAP no.** 5000003135

Weight each 0.3 kg



#### Installation place

• In the tension rod.

### Disc spring Ø159 mm/111x1.5 mm

**Grate type** 

Air-cooled DynaGrate

Water-cooled DynaGrate

**B&W's original no.** 90,70,000071230

**B&W's SAP no.** 5000002999

Weight each 0.2 kg

#### Installation place

 At the bottom of the shafts together with the disc spring cover.



### Inlet pipe, right

**Grate type** 

• Water-cooled DynaGrate

Installation place

• Below the water-cooled grate elements, on the side of the shafts.

**B&W's original no.** 90,70,000079610

**B&W's SAP no.** 5000007032

Weight each 3.3 kg

Model no. 601.200



### Inlet pipe, left

**Grate type** 

• Water-cooled DynaGrate

Installation place

• Below the water-cooled grate elements, by the side of the shafts.

**B&W's original no.** 90,70,000079611

**B&W's SAP no.** 5000007033

Weight each 3.3 kg

**Model no.** 601.229



### Coupling block

**Grate type** 

Water-cooled DynaGrate

Installation place

• Below and between the water-cooled grate elements.

**B&W's original no.** 90,70,000079660

**B&W's SAP no.** 5000002894

Weight each 1.6 kg

**Model no.** 601.239



### Insulation plate III L=4790 mm (furnace width 5200 mm)

#### Available for the following types:

• Furnace width 1600

• Furnace width 1800

• Furnace width 2000

• Furnace width 2200

• Furnace width 2400

• Furnace width 2800

• Furnace width 3200

• Furnace width 3600

• Furnace width 4000

• Furnace width 4200

• Furnace width 4400

• Furnace width 4800

**B&W's original no.** 90,40,000049136

**B&W's SAP no.** 5200017753

Weight each 58.5 kg

**Model no.** 601.317



#### Installation place

• Under the grate bed, by all sections.

### Insulation plate IV L=4790 mm (furnace width 5200 mm)

#### Available for the following types:

• Furnace width 1600

• Furnace width 1800

• Furnace width 2000

• Furnace width 2200

• Furnace width 2400

• Furnace width 2800

• Furnace width 3200

• Furnace width 3600

• Furnace width 4000

• Furnace width 4200

Furnace width 4400Furnace width 4800

**B&W's original no.** 90,40,000049146

**B&W's SAP no.** 5200017754

Weight each 40.0 kg

**Model no.** 601.320



#### Installation place

• Under the grate bed, by all sections.



#### **Strategic parts for DynaGrate:**

- Typically not stocked items
- Typically long delivery time
- Always order in due time

### T-plate, under

#### **Grate type**

- Air-cooled DynaGrate
- Water-cooled DynaGrate

#### Installation place

 Exterior side of the grate, on the fixed bearing brackets. **B&W's original no.** 90,10,000016308

**B&W's SAP no.** 5000006506

Weight each 8.5 kg

Model no. 601.210



### T-plate, upper left/lower right, under

#### **Grate type**

- Air-cooled DynaGrate
- Water-cooled DynaGrate

#### Installation place

• Exterior side of the grate, on the fixed bearing brackets.

**B&W's original no.** 90,10,000016318

**B&W's SAP no.** 5000006507

Weight each 9.0 kg

Model no. 601.211



#### End piece

#### **Grate type**

- Air-cooled DynaGrate
- Water-cooled DynaGrate

#### Installation place

• In the end section.

**B&W's original no.** 90,10,000016670

**B&W's SAP no.** 5000000830

Weight each 5.6 kg

**Model no.** 601.301



### Middle piece

Installation place

#### **Grate type**

- Air-cooled DynaGrate
- Water-cooled DynaGrate

### **B&W's original no.** 90,20,000023230

- **B&W's SAP no.** 5000003278
- Weight each 24.9 kg

#### Model no. 601.110

• At the top of the grate sides, up against the cover plates, all the way down.



#### Middle piece, top

**Grate type** 

**B&W's original no.** 90,20,000023231

Air-cooled DynaGrate

**B&W's SAP no.** 5000003279

• Water-cooled DynaGrate

Weight each 13.5 kg

Installation place

**Model no.** 601.119

• At the top of the grate sides, up against the cover plates, at the start section.



#### Shaft cover plate, type T

**Grate type** 

**B&W's original no.** 90,20,000026301

• Air-cooled DynaGrate

**B&W's SAP no.** 5000000845

• Water-cooled DynaGrate

Weight each 8.9 kg

**Model no.** 601.128



## Installation place

 Between the swing plates and shafts, all the way down.

#### Shaft cover plate, upper left/lower right

**Grate type** 

**B&W's original no.** 90,20,000026311

Air-cooled DynaGrate

5000000851

• Water-cooled DynaGrate

Weight each 6.0 kg

B&W's SAP no.

Installation place

**Model no.** 601.137

100del 110.



#### Shaft cover plate, upper right/lower left

 Start/end section by the swing plate, top-left side and bottom-right side.

• Start/end section by the swing plate, top-right side and bottom-left side.

**Grate type** 

**B&W's original no.** 90,20,000026321

Air-cooled DynaGrate

**B&W's SAP no.** 5000000846

• Water-cooled DynaGrate

Weight each 6.0 kg

Installation place

**Model no.** 601.136



#### Frame for cover plates

**Grate type** 

**B&W's original no.** 90,40,000044012

Air-cooled DynaGrate

**B&W's SAP no.** 5200008539

Water-cooled DynaGrate

Weight each 3.8 kg

Installation place

Model no. 0427017

 End section. Used for the cover plates and terminal blocks.



#### Upper radiation shield, radius 77 mm

Grate type

• Air-cooled DynaGrate

• Water-cooled DynaGrate

Installation place

• Exterior side of the grate, by the shafts.

**B&W's original no.** 90,40,000046110

**B&W's SAP no.** 5000006237

Weight each 7.5 kg

Model no. 601.299



#### Upper radiation shield, radius 82 mm

**Grate type** 

Air-cooled DynaGrate

Water-cooled DynaGrate

Installation place

• Exterior side of the grate, by the shafts.

**B&W's original no.** 90,40,000046111

**B&W's SAP no.** 5000006969

Weight each 7.5 kg

Model no. 601.237



#### Upper radiation shield for grate W=5600-6000 mm, radius 82/87 mm

**Grate type** 

Air-cooled DynaGrate

• Water-cooled DynaGrate

Installation place

• Exterior side of the grate, by the shafts.

**B&W's original no.** 90,40,000046116

**B&W's SAP no.** 5200008142

Weight each 7.5 kg

**Model no.** 0411327



#### Lower radiation shield, type T, radius 77 mm

**Grate type** 

Air-cooled DynaGrate

Water-cooled DynaGrate

Installation place

 Exterior side of the grate, by the shafts. **B&W's original no.** 90,40,000046101

**B&W's SAP no.** 5000006236

Weight each 5.3 kg

**Model no.** 601.129



#### Lower radiation shield, radius 82 mm

**Grate type** 

Air-cooled DynaGrate

Water-cooled DynaGrate

Installation place

 Exterior side of the grate, by the shafts. **B&W's original no.** 90,40,000046103

**B&W's SAP no.** 5000003415

Weight each 5.3 kg

Model no. 602.735



#### Lower radiation shield for grate W=5600-6000, radius 87 mm

**Grate type** 

Air-cooled DynaGrate

• Water-cooled DynaGrate

Installation place

• Exterior side of the grate, by the shafts.

B&W's original no. 90,40,000046016

B&W's SAP no. 5200008141

Weight each 5.3 kg

Model no. 0411308



#### Lower radiation shield, lower left/upper right

**Grate type** 

Air-cooled DynaGrate

• Water-cooled DynaGrate

Installation place

• Exterior side of the grate, by the first and last sections. B&W's original no. 90,40,000046123-1

B&W's SAP no. 5000007434

Weight each 3.4 kg

Model no. 602.736



#### Lower radiation shield, upper left/lower right

**Grate type** 

Air-cooled DynaGrate

• Water-cooled DynaGrate

Installation place

• Exterior side of the grate, by the first and last sections. B&W's original no. 90,40,000046123-2

B&W's SAP no. 5200010399

Weight each 3.4 kg

Model no. 602.736



#### Upper radiation shield, lower left/upper right

**Grate type** 

• Air-cooled DynaGrate

• Water-cooled DynaGrate

Installation place

• Exterior side of the grate, by the first and last sections. B&W's original no. 90,40,000046133-1

B&W's SAP no. 5000007437

Weight each 4.1 kg

Model no. 602.737



### Upper radiation shield, upper left/lower right

**Grate type** 

• Air-cooled DynaGrate

• Water-cooled DynaGrate

Installation place

• Exterior side of the grate, by the first and last sections. B&W's original no.

90,40,000046133-2

B&W's SAP no. Weight each

4.1 kg

5200010400

Model no.

602.737



#### Radiation shield for middle piece

Grate type

• Air-cooled DynaGrate

• Water-cooled DynaGrate

Installation place

• Below the middle piece and above the insulation at the top of the grate sides.

**B&W's original no.** 90,40,000046140

**B&W's SAP no.** 5000006235

Weight each 1.1 kg

Model no. 600.998



### Support frame, type T

Grate type

Air-cooled DynaGrate

• Water-cooled DynaGrate

Installation place

 Around the radiation shield for fitting of the guide pin etc. **B&W's original no.** 90,40,000046201

**B&W's SAP no.** 5000001298

Weight each 9.3 kg

Model no. 601.126



#### Frame for bottom T-plate

**Grate type** 

Air-cooled DynaGrate

Water-cooled DynaGrate

Installation place

 Around the radiation shield for fitting of the guide pin etc. **B&W's original no.** 90,40,000046202

**B&W's SAP no.** 5000007096

Weight each 10.6 kg

Model no. 601.141



#### Rail for frame

**Grate type** 

Air-cooled DynaGrate

• Water-cooled DynaGrate

Installation place

• Around the support frame (top).

**B&W's original no.** 90,40,000046210

**B&W's SAP no.** 5000005569

Weight each 2.3 kg

**Model no.** 600.985



### Bracket, upper, element 1, left, L=398 mm

**Grate type** 

Installation place

Air-cooled DynaGrate

• Water-cooled DynaGrate

**B&W's original no.** 90,40,00047111L

**B&W's SAP no.** 5200008129

Weight each 8.3 kg

Model no. 601.322

• On the lower brackets, at the elements between the grate transitions.



#### Bracket, upper, element 1, left, L=394 mm

Grate type B&W's original no.

• Air-cooled DynaGrate B&W's SAP no. 5200007639

90,40,000047114

• Water-cooled DynaGrate

Weight each

8.3 kg

Installation place Model no. 0346181

• On the lower brackets, at the elements between the grate transitions.



#### Bracket, upper, element 1, right, L=398 mm

Grate type B&W's original no. 90,40,00047111R

• Air-cooled DynaGrate B&W's SAP no. 5200008128

• Water-cooled DynaGrate

Weight each

8.3 kg

Installation place Model no. 601.322

• On the lower brackets, at the elements between the grate transitions.



#### Bracket, upper, element 1, right, L=394 mm

**Grate type B&W's original no.** 90,40,000047115

• Air-cooled DynaGrate B&W's SAP no. 5200007641

• Water-cooled DynaGrate Weight each 8.3 kg

Installation place Model no. 03416181

• On the lower brackets, at the elements between the grate transitions.



#### Bracket, upper, element 2

**Grate type B&W's original no.** 90,40,000047112

• Air-cooled DynaGrate B&W's SAP no. 5000002936

• Water-cooled DynaGrate Weight each 4.3 kg

Installation place Model no. 601.323

• On the lower brackets, at the elements between the grate transitions.



### Bracket, lower, element 2

**Grate type B&W's original no.** 90,40,000047122

• Air-cooled DynaGrate B&W's SAP no. 5000007050

• Water-cooled DynaGrate Weight each 21.2 kg

Installation place Model no. 601.327

 On the lower frame, between the section transitions, together with the upper bracket.



#### Lower bracket element, left

**Grate type** B&W's original no. 90,40,00047126L

 Air-cooled DynaGrate B&W's SAP no. 5200008486

 Water-cooled DynaGrate Weight each 8.4 kg

Model no. 601.246 Installation place

• On the lower frame, between the section transitions, together with the upper bracket.



#### Lower bracket element, right (as shown)

B&W's original no. 90,40,00047126R **Grate type** 

Weight each

8.4 kg

 Air-cooled DynaGrate B&W's SAP no. 5200008487

• Water-cooled DynaGrate

Model no. 601.246 Installation place

• On the lower frame, between the section transitions, together with the upper bracket.



### Swing fitting for connection plate

Grate type B&W's original no. 90,40,000049640

 Air-cooled DynaGrate 5000006304 B&W's SAP no.

 Water-cooled DynaGrate Weight each 5.6 kg

Model no. 601.231 Installation place

• On the barrel bolt, which is located between the pusher table and the first grate. The connection plate is mounted on it.



#### Sealing bush Ø180 mm

on all shafts.

B&W's original no. 90,20,000022032 **Grate type** 

 Air-cooled DynaGrate B&W's SAP no. 5000003545

• Water-cooled DynaGrate Weight each 2.7 kg

Model no. 601.438 Installation place

• Outside the bearing housing



### Bearing housing GGG40, Ø110 mm

B&W's original no. 90,20,00002102 **Grate type** 

• Air-cooled DynaGrate 5000003150 B&W's SAP no.

• Water-cooled DynaGrate Weight each 13.5 kg

Model no. 601.235 Installation place

• On the shafts, on the exterior side of the grate.



#### Bearing housing EN GJS-400-15, Ø110 mm

Grate type

• Air-cooled DynaGrate

• Water-cooled DynaGrate

Installation place

• On the shafts, on the exterior side of the grate.

**B&W's original no.** 90,20,000022103

**B&W's SAP no.** 5200008078

Weight each 13.5 kg

Model no. 601.235



#### Fixed bearing support

**Grate type** 

Air-cooled DynaGrate

• Water-cooled DynaGrate

Installation place

• On the inside of the grate sections. The shafts are mounted on it. **B&W's original no.** 90,20,000022108

**B&W's SAP no.** 5000001920

Weight each 32.0 kg

**Model no.** 601.198



#### Driving arm with carb bearing Ø100 mm

**Grate type** 

Air-cooled DynaGrate

• Water-cooled DynaGrate

Installation place

• On the shafts together with the synchronous arm and guiding plate.

**B&W's original no.** 90,20,000024016

**B&W's SAP no.** 5000001717

Weight each 20.0 kg

**Model no.** 602.738



### Synchronous arm for carb bearing, H=116 mm

**Grate type** 

Air-cooled DynaGrate

Water-cooled DynaGrate

Installation place

• On the shafts together with the driving arm and guiding plate.

**B&W's original no.** 90,20,000024312

**B&W's SAP no.** 5000006314

Weight each 16.0 kg

Model no. 601.194-1



#### Synchronous arm for carb bearing H=72 mm

Grate type

Air-cooled DynaGrate

Water-cooled DynaGrate

Installation place

• On the shafts together with the driving arm and guiding plate.

B&W's original no.

90,20,000024322

5000006315

B&W's SAP no.

16.0 kg

Weight each

Model no. 601.194-2



### Guiding plate with high spring, Ø100 mm

**Grate type** 

• Air-cooled DynaGrate

• Water-cooled DynaGrate

Installation place

• On the shafts together with the driving arm and synchronous arm.

**B&W's original no.** 90,20,000025014

**B&W's SAP no.** 5000003274

Weight each 19.0 kg

Model no. 601.173



### Synchronous joint with carb bearing

**Grate type** 

Air-cooled DynaGrate

• Water-cooled DynaGrate

Installation place

• Between the synchronous arms, at the shafts.

**B&W's original no.** 90,20,000024414

**B&W's SAP no.** 5000006319

Weight each 3.2 kg

Model no. 601.441



#### Right cylinder bracket

**Grate type** 

Air-cooled DynaGrate

• Water-cooled DynaGrate

Installation place

• On the tension rods.

**B&W's original no.** 90,20,000025212

**B&W's SAP no.** 5000001654

Weight each 7.2 kg

**Model no.** 601.193-1



### Left cylinder bracket

**Grate type** 

Air-cooled DynaGrate

Water-cooled DynaGrate

Installation place

On the tension rods.

**B&W's original no.** 90,20,000025222

**B&W's SAP no.** 5000001651

Weight each 7.2 kg

**Model no.** 601.193-2



### Guide pin Ø25mm, L=160 mm

**Grate type** 

Air-cooled DynaGrate

• Water-cooled DynaGrate

Installation place

• Fixed in the bearing housing and secured in the support frame.

**B&W's original no.** 90,70,000074300

**B&W's SAP no.** 5000006256

Weight each 0.4 kg

**Model no.** 600.988



#### Guide pin Ø25 mm, L=176 mm

Grate type

Air-cooled DynaGrate

Water-cooled DynaGrate

Installation place

• Fixed in the bearing housing and secured in the support frame.

**B&W's original no.** 90,70,000074302

B&W's SAP no. 5200007638

Weight each 0.4 kg

Model no. 0346131



#### Bolt L=678 mm

Grate type

Air-cooled DynaGrate

• Water-cooled DynaGrate

Installation place

B&W's original no. 90,70,000074400

B&W's SAP no. 5000001251

Weight each 0.7 kg

Model no. 600.996

• Into the side of the grate sections, through the middle piece. It holds the cover plate in place at the end.



### Strip for mantle and T-plate

**Grate type** 

Air-cooled DynaGrate

• Water-cooled DynaGrate

Installation place


• Between the mantles, in the top.

B&W's original no. 90,70,000078570

B&W's SAP no. 5200010233

Weight each 0.7 kg

Model no. 0044095



#### Barrel bolt for T-plate/shaft cover plate

**Grate type** 

Installation place

Air-cooled DynaGrate

• Water-cooled DynaGrate

• Inside, behind the T-plate. It holds the T-plate in place.

90,70,000078500 B&W's original no.

5000005902 B&W's SAP no.

Weight each 1.0 kg

Model no. 600.290



### Barrel bolt for upper/lower T-plate

**Grate type** 

• Air-cooled DynaGrate

• Water-cooled DynaGrate

Installation place

• Inside, behind the upper left/lower right T-plate.

B&W's original no. 90,70,000078501

5000005903 B&W's SAP no.

Weight each 0.2 kg

Model no. 600.191



#### Barrel suspension for connection plate

**Grate type B&W's original no.** 90,70,000078530

• Air-cooled DynaGrate B&W's SAP no. 5000005904

• Water-cooled DynaGrate Weight each 11.7 kg

Model no. 602.701 Installation place

• Into the end of the pusher table on which the swing fixture and connection plates are located.



#### Barrel bolt for lower T-plate

B&W's original no. 90,70,000078540 **Grate type** 

 Air-cooled DynaGrate B&W's SAP no. 5000007436

• Water-cooled DynaGrate Weight each 0.6 kg

Model no. 601.813 Installation place

• Together with the lower T-plate.



### Lock plate for barrel bolt

• On the barrel bolt and lower T-plate.

**Grate type** B&W's original no. 90,70,000078550

 Air-cooled DynaGrate B&W's SAP no. 5000007435

• Water-cooled DynaGrate Weight each 0.2 kg

Model no. 601.814 Installation place




#### Lock plate

B&W's original no. 90,70,000079310 **Grate type** 

 Air-cooled DynaGrate B&W's SAP no. 5000003206

Weight each 0.2 kg

Model no. 600.126 Installation place



#### Lock plate at carb bearing

• On the pin and cylinder bracket.

• Water-cooled DynaGrate

B&W's original no. 90,70,000079311 **Grate type** 

• Air-cooled DynaGrate B&W's SAP no. 5000003207

• Water-cooled DynaGrate Weight each 0.2 kg

Model no. 601.846 Installation place

• On the cylinder bracket by the carb bearing.



#### Round steel bar for end piece

**Grate type** 

• Air-cooled DynaGrate

• Water-cooled DynaGrate

Installation place

• Holds the cover plate and bolt together.

**B&W's original no.** 90,70,000079481

B&W's SAP no. 5000004552

Weight each 0.1 kg

Model no. 600.179



#### Fitting for barrel bolt for lower T-plate

**Grate type** 

Air-cooled DynaGrate

• Water-cooled DynaGrate

Installation place

• On fixed bearing support.

B&W's original no. 90,70,000078560

B&W's SAP no. 5000006984

Weight each 0.4 kg

Model no. 601.862



### Disc spring cover Ø110/Ø165 mm

**Grate type** 

Air-cooled DynaGrate

• Water-cooled DynaGrate

Installation place


• At the base of the shafts. It holds the disc spring in place.

B&W's original no. 90,70,000071340

B&W's SAP no. 5000006598

Weight each 0.1 kg

Model no. 601.842



#### Sealing bushing

**Grate type** 

Air-cooled DynaGrate

• Water-cooled DynaGrate

Installation place


• On the bolt. It fixates the bolt on the grate side.

B&W's original no. 90,70,000072200

B&W's SAP no. 5000003544

Weight each 0,1 kg

Model no. 600.182



#### Clamp fitting

**Grate type** 

• Air-cooled DynaGrate

• Water-cooled DynaGrate

Installation place

• On the back of the lower T-plate.

B&W's original no.

90,70,000079478

B&W's SAP no.

5200009003

Weight each

0.2 kg

Model no.

601.822



#### Spacer for cylinder Ø50x14.5 mm

Grate type

• Air-cooled DynaGrate

• Water-cooled DynaGrate

Installation place

• On both sides of the cylinder for the tension rod.

**B&W's original no.** 90,70,000071520

**B&W's SAP no.** 5000001704

Weight each 0.1 kg

**Model no.** 601.829



### Spacer for synchronous joint Ø45x8.4 mm

**Grate type** 

• Air-cooled DynaGrate

Water-cooled DynaGrate

Installation place

• On the synchronous joint and the synchronous arm.

**B&W's original no.** 90,70,000071501

**B&W's SAP no.** 5000001706

Weight each 0.1 kg

Model no. 601.847



#### Spacer for synchronous joint Ø34x9 mm

**Grate type** 

Air-cooled DynaGrate

• Water-cooled DynaGrate

Installation place

• On the synchronous joint and the synchronous arm.

**B&W's original no.** 90,70,000071500

**B&W's SAP no.** 5000001705

Weight each 0.1 kg

Model no. 601.811



#### Spacer

**Grate type** 

Air-cooled DynaGrate

• Water-cooled DynaGrate

Installation place

• On the lower T-plate.

**B&W's original no.** 90,70,000072258

**B&W's SAP no.** 5200010232

Weight each 0.1 kg

**Model no.** 601.850



#### T-plate, first, middle section

**Grate type** 

• Water-cooled DynaGrate

Installation place

• On the inside of the grate sections.

**B&W's original no.** 90,10,000016118

**B&W's SAP no.** 5000006502

Weight each 47.8 kg

Model no. 602.755



#### T-plate, last, middle section

**Grate type** 

**B&W's original no.** 90,10,000016128

• Water-cooled DynaGrate

**B&W's SAP no.** 5000006505

Installation place

Weight each 26.8 kg

• On the inside of the grate sections.

Model no. 602.756



#### T-plate, middle section

**Grate type** 

**B&W's original no.** 90,10,000016238

• Water-cooled DynaGrate

**B&W's SAP no.** 5000006503

Installation place

Weight each 56.0 kg

• On the inside of the grate sections.

Model no. 602.744



### First T-plate, middle section

**Grate type** 

**B&W's original no.** 90,10,000016117

Air-cooled DynaGrate

**B&W's SAP no.** 5200011374

Installation place

Weight each 43.0 kg

• On the inside of the grate sections.

Model no. 0670220



#### Last T-plate, middle section

**Grate type** 

**B&W's original no.** 90,10,000016127

• Air-cooled DynaGrate

**B&W's SAP no.** 5200012711

Installation place

Weight each 78.2 kg

• On the inside of the grate sections.

Model no. 0741006



### T-plate, middle section

**Grate type** 

**B&W's original no.** 90,10,000016237

Air-cooled DynaGrate

**B&W's SAP no.** 5200011375

Installation place

Weight each 52.0 kg

• On the inside of the grate sections.

Model no. 0670239



#### Mantle, middle section

**Grate type** 

**B&W's original no.** 90,10,000016508

• Water-cooled DynaGrate

**B&W's SAP no.** 5000002777

Installation place

Weight each 104.0 kg

• On the inside of the grate sections.

**Model no.** 690.066



#### Last mantle, middle section

**Grate type** 

**B&W's original no.** 90,10,000016527

• Air-cooled DynaGrate

**B&W's SAP no.** 5200012712

Installation place

Weight each 142.3 kg

Model no.

• On the inside of the grate sections.

0741221



#### First mantle, middle section

**Grate type** 

**B&W's original no.** 90,10,000016518

• Water-cooled DynaGrate

**B&W's SAP no.** 5000002775

Installation place

Weight each 77.0 kg

• On the inside of the grate sections.

**Model no.** 690.070



#### Last mantle, middle section

**Grate type** 

**B&W's original no.** 90,10,000016528

Water-cooled DynaGrate

**B&W's SAP no.** 5000002776

Installation place

Weight each 65.5 kg

• On the inside of the grate sections.

**Model no.** 690.073



#### Mantle, middle section

**Grate type** 

**B&W's original no.** 90,10,000016507

Air-cooled DynaGrate

**B&W's SAP no.** 5200011372

Installation place

Weight each 97.0 kg

• On the inside of the grate sections.

Model no. 0661246



#### First mantle, middle section

**Grate type** 

**B&W's original no.** 90,10,000016517

Weight each

• Air-cooled DynaGrate

B&W's SAP no. 5200011373

Installation place

78.6 kg

• On the inside of the grate sections.

Model no. 0670248



#### Bearing cover

**Grate type** 

• Air-cooled DynaGrate

• Water-cooled DynaGrate

Installation place

• On the end of the shaft extension holding the bearing in place.

B&W's original no. 90,20,000022048

B&W's SAP no. 5200007465

Weight each 3.0 kg

Model no. 601.228



### Bearing flange

**Grate type** 

• Air-cooled DynaGrate

Installation place

• On the end of the shaft extension.

B&W's original no. 90,20,000022008

B&W's SAP no. 5200007466

Weight each 0.8 kg

Model no. 601.800



### Sealing flange Ø110 mm

**Grate type** 

• Air-cooled DynaGrate

• Water-cooled DynaGrate

Installation place

• On the bearing housing.

B&W's original no. 90,20,000022024

B&W's SAP no. 5200007464

Weight each 5.4 kg

Model no. 601.234



### Guide bearing housing

**Grate type** 

Air-cooled DynaGrate

• Water-cooled DynaGrate

Installation place

• On the shafts.


B&W's original no. 90,20,000022201

B&W's SAP no. 5000006244

Weight each 10.2 kg

Model no. 602.733





#### **Babcock & Wilcox Renewable Service A/S**

Energivej 16 DK-6670 Holsted Denmark

Phone: +45 72 40 74 65

### www.babcock.com









The information contained herein is provided for general information purposes only and is not intended nor to be construed as a warranty, an offer, or any representation of contractual or other legal responsibility.

DynaGrate and Vølund are trademarks of The Babcock & Wilcox Company or its affiliates.



Established in 1867, Babcock & Wilcox is a global leader in renewable, environmental and thermal technologies and services for power and  $industrial\ applications.$ 

For more information or to contact us, visit our website at www.babcock.com.